

Ozonesonde Data Quality Assessment (O3S-DQA) homogenization of the European ECC-ozonesonde time series: evaluation and long-term trends

¹Royal Meteorological Institute, Brussels (Uccle), Belgium, ²Forschungszentrum Jülich, Germany, ³MeteoSwiss, Payerne, Switzerland, ⁴CNRS, LATMOS, Paris, France, ⁶Izaňa Atmospheric Research Center, Tenerife, Spain, ⁷Institute of Meteorology and Water Management National Research Institute, De Bilt, Netherlands, ⁹University of L'Aquila, Italy, ¹⁰Deutscher Wetterdienst, Hohenpeissenberg, Germany, ¹¹AEMET, Madrid, Spain, ¹²Alfred Wegener Institute, Helsinki, Finland, ¹⁴Met Office The Observatory Lerwick, Lerwick, United Kingdom, ¹⁵Met Éireann, Valentia Observatory, Ireland, ¹⁶Danish Meteorological Institute, København Ø, Denmark, ¹⁷Czech Hydrometeorological Institute, København Ø, Denmark, ¹⁸NASA Goddard Space Flight Center, Greenbelt, MD, USA

Motivation

- Ozonesondes provide the longest time series of the vertical ozone distribution up to 30-35 km, starting in mid 1960s (backbone of ozone network)
- Small changes of instrument or operating procedures can have large impact on data quality.
- Trend assessments and satellite validations have shown the need for more homogeneity of O3S data.
- In 2014, the O3S-DQA (Ozone-Sonde Data Quality Assessment) initiative started to homogenize long-term ozonesonde timeseries, following prescribed guidelines.
- This poster reports about the homogenisation of the long term ozonesonde records of the European stations.

Principles of homogenization

1. Correcting for biases due to changes in ozonesonde type (SPC, EN-SCI), sensing solution type (SST) and volume, pump temperature location (SPC 5A vs. SPC 6A), applied correction steps, preparation, etc.

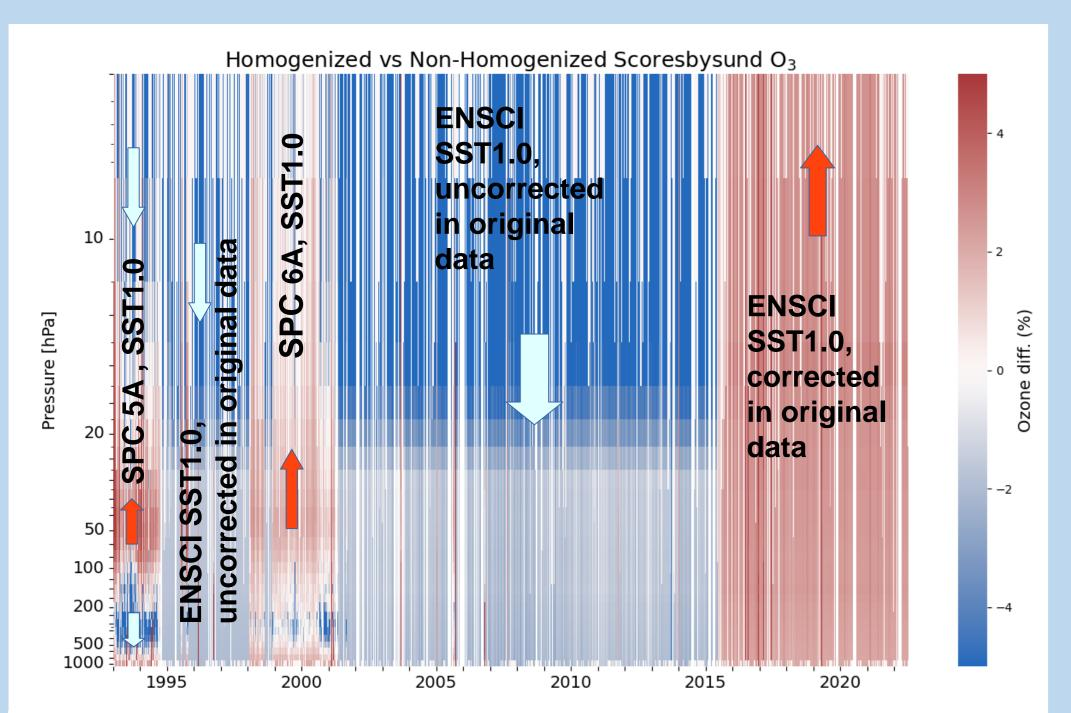
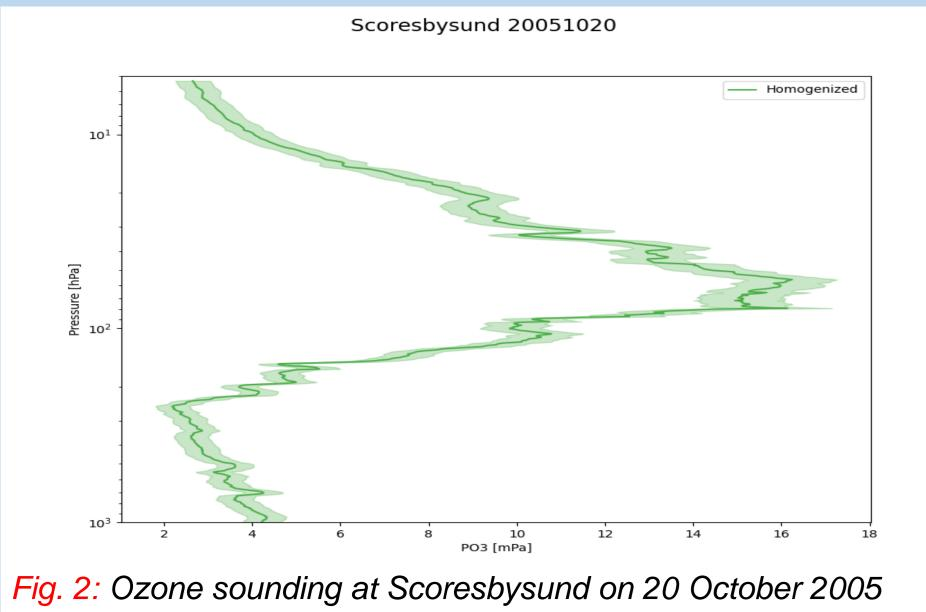


Fig. 1: Relative differences in the vertical ozone concentrations between the homogenized and (minus) non-homogenized ozonesonde time record at Scoresbysund, Greenland. Marked are the used ozonesonde types (SPC 5A, SPC 6A & EN-SCI), and sensing solution type (SST1.0). Note that the recommended combinations are SPC SST1.0 and EN-SCI SST0.5, so that a conversion is needed from the used EN-SCI SST1.0.

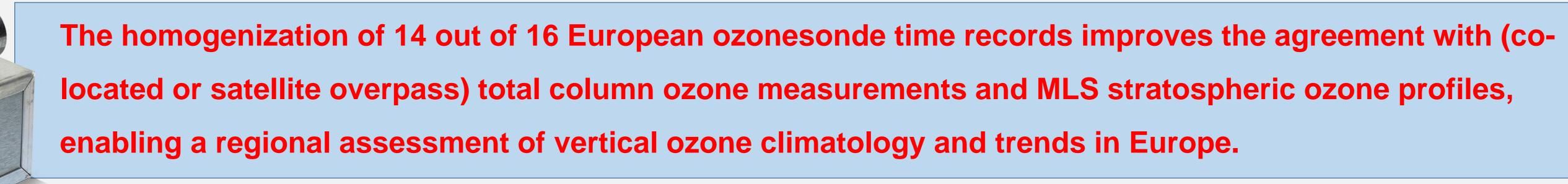
2. estimation of uncertainties for each ozone partial pressure measurement

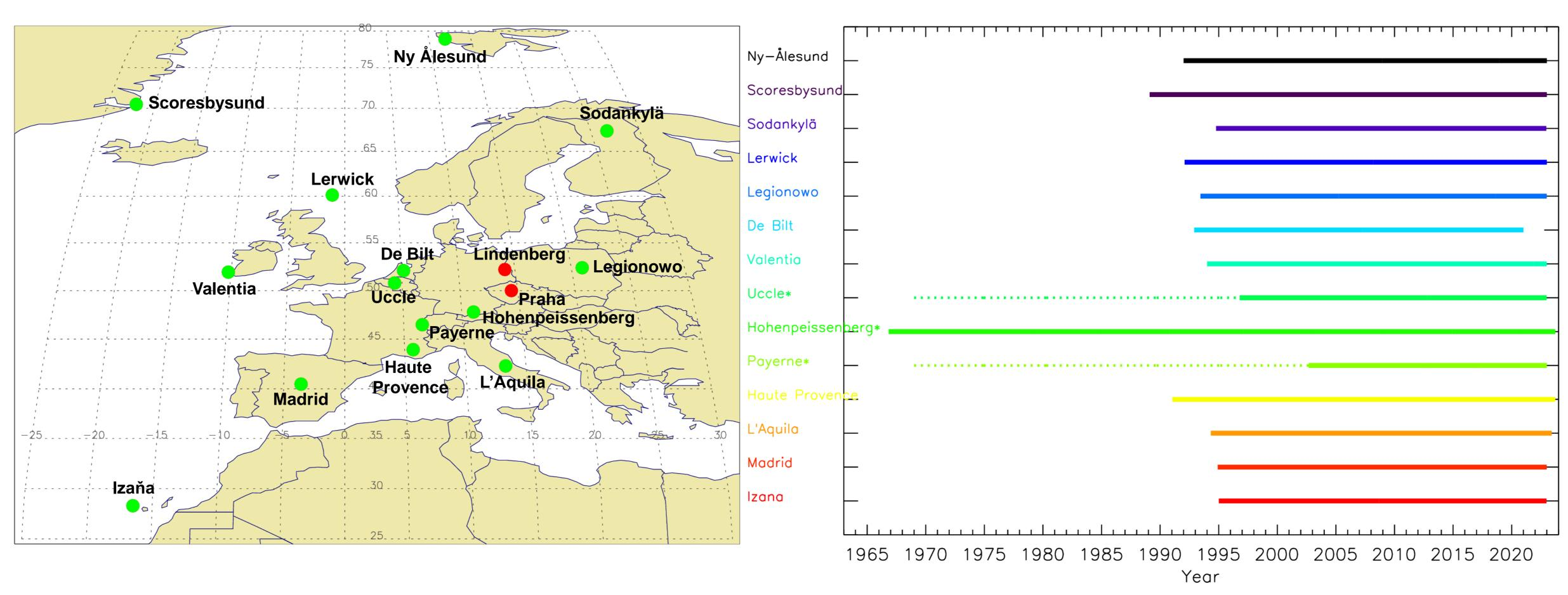


(green line). The shaded area denotes the estimated uncertainties.

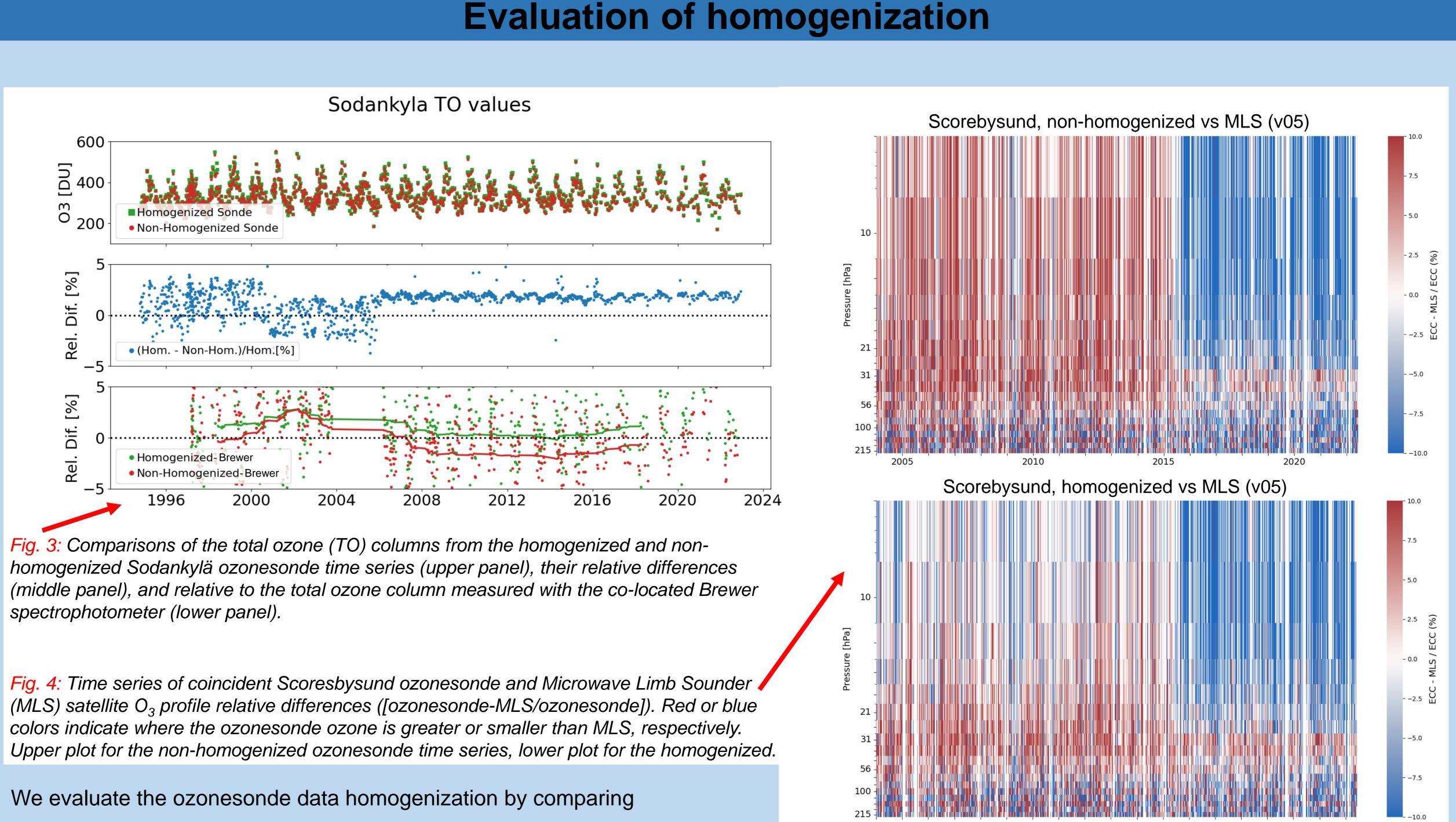
3. providing raw observations ("currents"), needed for (future) re-processing of the data

Roeland Van Malderen¹, Deniz Poyraz¹, Herman G. J. Smit², Gonzague Romanens³, Eliane Maillard Barras³, Gerard Ancellet⁴, Sophie Godin-Beekmann⁵, Carlos Torres⁶, Natalia Prats⁶, Bogumil Kois⁷, Ankie Piters⁸, Igor Nedeljkovic⁸, Marco Iarlori⁹, Vincenzo Rizi⁹, Raffaele Lidori⁹, Saverio Di Fabio⁹, Wolfgang Steinbrecht¹⁰, Ana Diaz Rodríguez¹¹, Jose L. Hernandez Perez¹¹, Peter von der Gathen¹², Rigel Kivi¹³, Norrie Lyall¹⁴, Michael Gill¹⁵, Nis Jepsen¹⁶, Pavla Skrivankova¹⁷, Martin Motl¹⁷, Barbora Klikova¹⁷, Ryan M. Stauffer¹⁸





Non-homogenized Homogenized

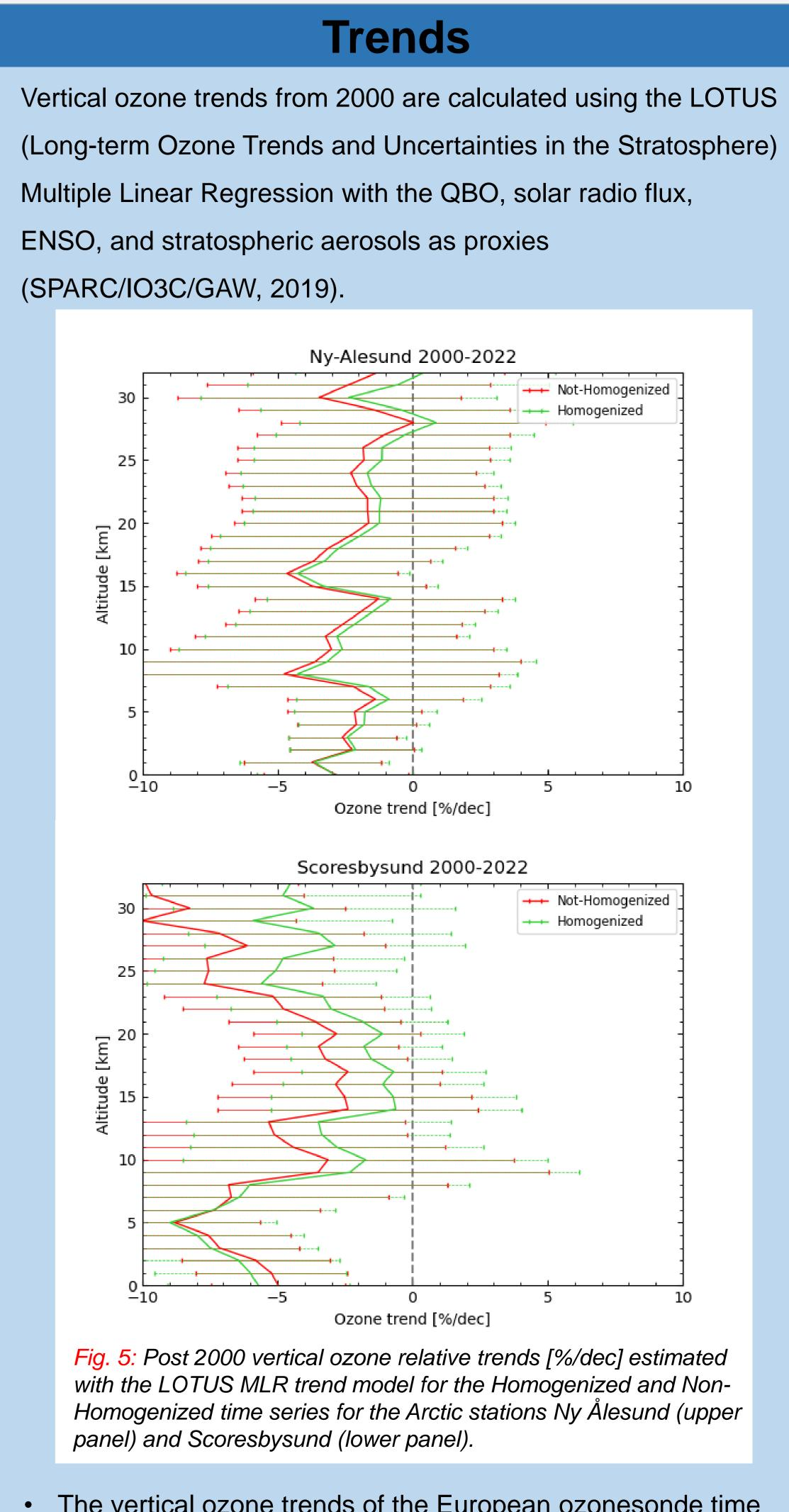


- ✓ vertical stratospheric ozone profiles with MLS
- ✓ total ozone columns with co-located Brewer/Dobson or satellite overpass measurements
- Most of the EU stations already had rather homogeneous ozonesonde time records, without major inconsistencies.
- For most of those stations (e.g. Sodankylä, Fig. 3), the homogenization leads to higher ozone concentrations (additional pump temperature correction), resulting in closer agreement with the external ozone measurements (Fig. 3).
- However, homogenization is sometimes not a "silver bullet", leaving some uncorrected biases (e.g. underestimation of stratospheric ozone levels with respect to MLS from about 2016 onwards, still present in homogenized Scoresbysund time series in Fig. 4)

Homogenized ozonesonde data available at <u>https://hegiftom.meteo.be/datasets/ozonesondes</u>

"... = Non-homogenized Brewer-Mast time series





- The vertical ozone trends of the European ozonesonde time records are mostly not significantly impacted by the homogenization (Fig. 5, upper panel), except for Scoresbysund (Fig. 5, lower panel)
- Homogenization brings the vertical ozone trends from the European Arctic sites in closer agreement with each other.

Future work & further information

- Does the ozonesonde homogenization improve the spatial and temporal consistency of the (vertical) ozone amounts above Europe?
- Apply the new Time Responses Correction & Calibration method on the EU ozonesonde data

FOR MORE INFORMATION:

- <u>roeland@meteo.be</u>
- WMO-GAW Report No 268, Annexes C & D https://library.wmo.int/idurl/4/57720

